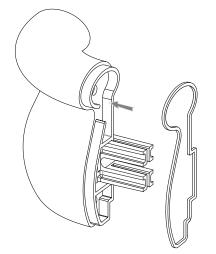
Installation Instructions

1000HR Reveal

FIG. 1

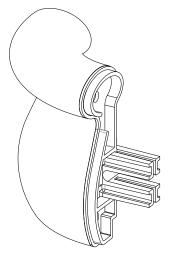


Please read all instructions before installing handrail.

Material must be stored, installed and used in environmentally controlled conditions.

 Slip reveal over locator surface on Returns, Inside and Outside Corners. See Fig. 1 & 2.

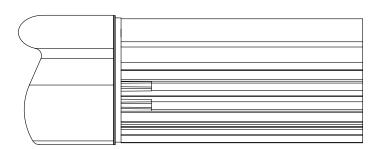
FIG. 2



2. Attach Returns and Corners to retainer, leaving 1/16" [2mm] gap between Return/Corner and retainer allowing for adjustment. **See Fig. 3**.

Note: Cut cover to length between the reveal pieces on the returns and/or corners.

FIG. 3



IPC.1684/REV.1

